PRODUCT DATA





Drop-In Anchor with Lip - Zinc Yellow Passivate

Page 1 of 2

Drop-In Anchor is a versatile medium duty anchor that delivers ample load bearing performance at shallow embedments. An expansion wedge inside the anchor is pushed towards the bottom end, thus producing expansion forces. The generated expansion force produces frictional resistance during anchor loading.

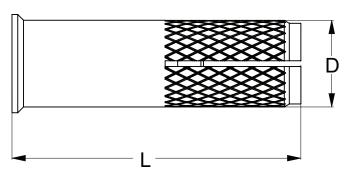
Applications	Trades
 Hand rail fastening Form-work support fastening Mechanical, electrical and pipe bracket fastening Hanger systems for pipes, cable trays, ducts and ceiling fans. Reusable anchor point 	 Installation of mechanical services Plumbers Electricians HVAC Installers Ceiling and partitioning contractors

	riana ran raotorning		motaliation of mooriamous convicto
•	Form-work support fastening	•	Plumbers
•	Mechanical, electrical and pipe	•	Electricians
	bracket fastening	•	HVAC Installers
•	Hanger systems for pipes, cable	•	Ceiling and partitioning contractors
	trays, ducts and ceiling fans.		
•	Reusable anchor point		





Part	QFind	Internal Thread Size	Length	Drill Diameter Size	Pack Qty
			L (mm)	D (mm)	
MDLMSYCM060025	MDL100	M6	25	8	100
MDLMSYCM080030	MDL101	M8	30	10	100
MDLMSYCM100030	MDL102	M10	30	12	500
MDLMSYCM100040	MDL103	M10	40	12	500
MDLMSYCM120050	MDL104	M12	50	15	250





Features

- Suitable for light to medium duty loads
- Setting tool provides visual check for correct installation
- Quick and easy to install
- Immediate loading once correctly installed

Recommended Installation Tools

Drop-In Anchor Setting Tool - Red Grip

Part	QFind	Suit Anchor Size		
MATR10	MAT109	M10		



For use with:

This tool is specifically designed for setting a M10 x 30 lipped drop-in anchor.

Drop-In Setting Tool

Part	QFind	Suit Anchor Size
MATMSZM060175	MAT102	M6
MATMSZM080178	MAT103	M8
MATMSZM100177	MAT104	M10
MATMSZM100185	MAT105	M10
MATMSZM120190	MAT106	M12

Disclaimer: While every reasonable effort has been made to ensure that this document is correct at the time of printing, Hobson Engineering®, its agencies and employees, disclaim any and all liability to any person in respect of anything or the consequences of anything done or omitted to be done in reliance upon the whole or any part of this document.



PRODUCT DATA



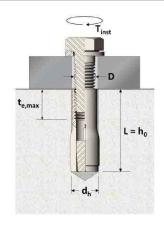


Drop-In Anchor with Lip - Zinc Yellow Passivate

Page 2 of 2

Installation Guide

Size	Thread Size	Hole Diameter	Anchor Length	Max. Thread Engagement	Guide Torque	Min. Concrete Thickness	Min. Edge Concrete	Min. Anchor Spacing
	D	d _h (mm)	L=h ₀ (mm)	t _{e,max} (mm)	T _{inst} (N-m)	h _{min} (mm)	c _{min} (mm)	S _{min} (mm)
M6 x 25	M6	8	25	10	4	100	95	55
M8 x 30	M8	10	30	12	8	100	95	60
M10 x 30	M10	12	30	12	15	100	100	80
M10 x 40	M10	12	40	15	15	120	135	100
M12 x 50	M12	15	50	20	35	130	165	120



Basic Load Performance in 32 MPa non-cracked concrete

¹ Design Resistance is the governing minimum load resistance obtained by comparing relevant concrete and steel resistances. Strength reduction of $\phi = 0.60$ for concrete and $\phi = 0.80$ for steel are already included.

² Working Load is the governing minimum allowed load obtained by comparing relevant concrete and steel working loads. Factor of safety FOS = 2.5 for steel and FOS = 3.0 concrete are already included.

Size	Depth	Design Tensile Resistance ¹	Working Load in Tension ²	
	h _e (mm)	фN _d (kN)	N _{WLL} (kN)	
M6 x 25	25	4.1	2.3	
M8 x 30 30		5.4	3.0	
M10 x 30 30		5.4	3.0	
M10 x 40 40		8.4	4.6	
M12 x 50	50	11.7	6.5	


Size	Depth	Edge Distance	Design Shear Resistance ¹	Working Load in Shear ²
	h _e (mm)	c ₁ (mm)	φV _d (kN)	V _{WLL} (kN)
		95	8.6	4.7
M6 x 25	25	110	10.7	5.9
		125	12.9	7.2
		95	9.7	5.4
M8 x 30	30	120	13.8	7.6
		150	19.2	10.7
	30	100	11.2	6.2
M10 x 30		120	14.7	8.2
		140	18.6	10.3
		135	19.7	10.9
M10 x 40	40	150	23.0	12.8
		175	29.0	16.1
	50	165	30.3	16.8
M12 x 50		180	34.5	19.2
		200	40.5	22.5

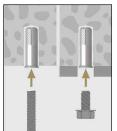
Installation














Disclaimer: While every reasonable effort has been made to ensure that this document is correct at the time of printing, Hobson Engineering®, its agencies and employees, disclaim any and all liability to any person in respect of anything or the consequences of anything done or omitted to be done in reliance upon the whole or any part of this document.

HOBSON ENGINEERING